

ION-FAD*0 INSTALL

Clip-On Ion Generator for General Purpose Use

READ THESE INSTRUCTIONS BEFORE BEGINNING INSTALLATION

INSTALLATION

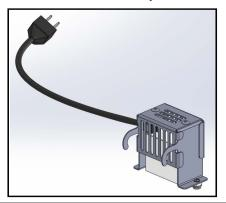
iAIRE's Clip-On Air Purifier can be attached to blowers or fans that have a grid cover. It is best for remediation jobs or areas needing temporary cleaning.

MOUNTING

Simply set up in a home or office by hooking the device onto any fan and plugging directly into a standard wall outlet. Mount it perpendicular to the air stream such that the air stream will flow between the carbon fiber needles.

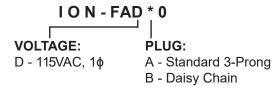
MAINTENANCE

A small cleaning brush (GNP-0148) is included for easy, routine maintenance. This should be done as the ion brushes become dirty.

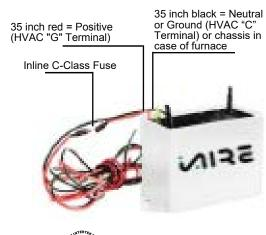




⚠ (Be sure to follow all local and electrical codes. Turn off power to the unit before mounting or making any connections.)



- Unit should be interlocked to fan operation (G terminal) or other similar control.
- Inline C-Class Fusing: 100mA @ 115V. (FUS-0045)
- Green LED will illuminate when powered and operating.





UL STD 867 CAN/CSA STD C22.2



File# 101141865COL-003